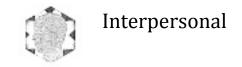


Bison Parts Kit

Look at each item in the Bison Parts Kit. Guess what Aboriginal people used each part of the bison for and label your bison picture. Check using the bison parts picture on the website, http://www.texasbeyondhistory.net/kids/buffalo.html. Label your bison picture using the information from the website or by using the sheet in the kit.





Shopping List

Using the bison parts picture from the Bison Parts Centre, create a shopping list you would make after a bison hunt. List how many people are in your family and what you would need for each person.

What my family needs	Parts of the bison



Dress Up

Dress up in costumes from historical clothing. Tell a story of how you got that clothing and who you are.







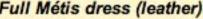




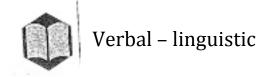
Red River Coat











Write A Letter


Write a letter to a friend about what it is like to live in the Red River Settlement. Pretend you are either an Aboriginal person, Voyageur, Scottish or Metis person. Describe where you live, what you eat, what you do each day and challenges you are facing.

Dear Mr. Josephes

Magainaguis mubis maiosambengas volagba bibesah imborsi sobi igamad ad aa asham, simillamba um gubib us umba la unesh, aa rege nalagba ergui blamban ed at mani de dangbagui dibba umesya nasha baham baham aban mallid, aa sebangi dibba yanilaring gubib menanim se nadah mallid, aa sebangi jubb yanilaring gubi beforma ing saaberagla yang yah
belighan, dibbah ulimu fugitar sebarga ennebursansay
untimushan guist, velagdahan uru blabe sallade nani; amblugbab
Ollissan niskian aliqueend.

Rum igaan unt maxim nebugban gui id guine. In belagdae
yai wagaindib velaga niska yarakanda mi zum, is ma zue, ahai
unguindib velaga delah. Enun banan na velasungga
belagtas wib un zue.

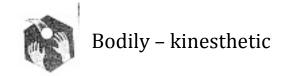
Jesacerelyz



Create a collage or mural

You are an artist that has been hired to create a collage or mural to put on the side of a building in your community to show how Aboriginal people assisted Europeans in your area in the 1800's.






Cabin or Teepee Design

You have been asked to design a replica of a cabin or teepee from the 1800's to be built in the Red River Settlement. Use materials available in this kit. Look at photographs from St. Clements Heritage photo gallery on buildings. Read the article *Creating a Masterpiece* in the Heritage Articles section.

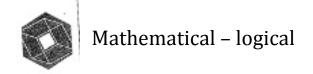
http://stclementsheritage.com/index.php/resources

Look at photographs from the City of Selkirk website. Photographs are located in the Heritage Buildings section.

http://www.cityofselkirk.com/main.asp?ID=1025&cat_ID=3







Venn Diagram

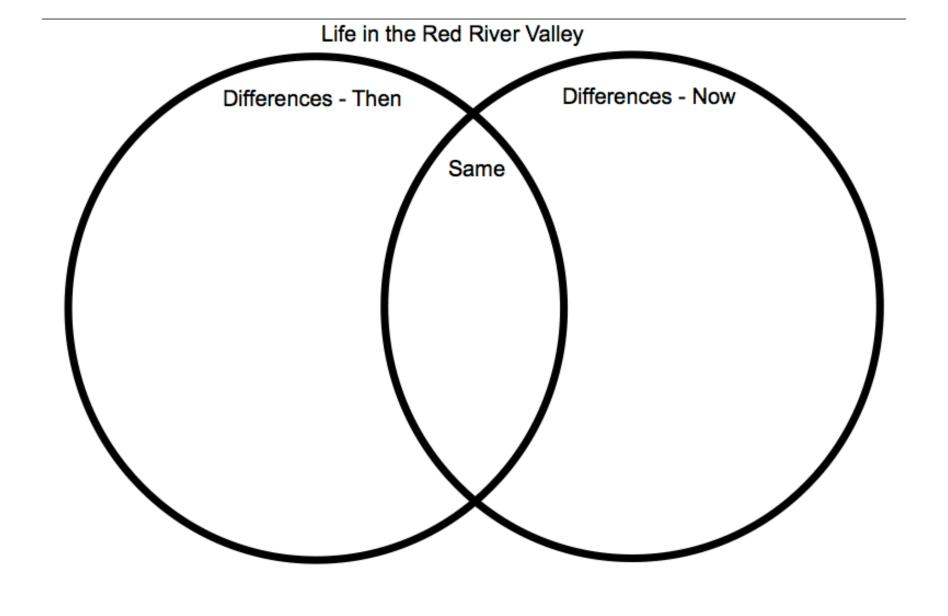
Make a Venn diagram comparing your life now to an Aboriginal or European child's life in the 1800's in the Red River area. Compare things like food, education, housing, clothing and entertainment.













Song or Poem

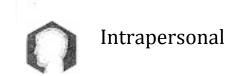
Write a song or poem about a famous historical Manitoba person. Read the articles from the St. Clements Heritage website, *Heritage Articles – Family Stories and Significant People*, the Louis Riel websites on our class webpage or *Significant People* cards to learn about the person.

Chief Peguis



Courtesy of the Archives of Manitoba

Installed 1982 St. Peter's Church, PR 508 East Selkirk



Significant Historical People and Events

Using the *Significant People and Events* cards, discuss which person or event is most historically significant and why. Rank the people and events from least to most historically significant. Be prepared to share with the class your group's reasons why you ranked the cards as you did.

